# G3.5

Insert with AutoFire™



TWO DECADES OF LEGENDARY HEAT.



# THE SCIENCE OF WARMTH

Since 1890, we've been pioneering and perfecting radiant heat technology that generates constant, comfortable warmth within your home.

# **RADIANT HEAT**

What's makes Valor unique? We put radiant heat technology into every fire. You can feel it.

# **AUTOFIRE**<sup>TM</sup>

Pioneered by Valor, AutoFire automatically adjusts the fire for optimum efficiency and enjoyment.

# **EFFICIENCY**

Radiant zone heating is up to 25% more efficient than central forced air systems.

# REMOTE CONTROL

Adjustable flame for constant, even warmth without having to cycle the fire on and off—or leave the sofa.

# **SAFETY**

Our fires are put through rigorous safety testing in our in-house CSA approved lab.

### REALISTIC LOGS

High definition, low mass fiber ceramic logs heat up and glow quickly, radiating warmth.

# COVER:

Birch with Reflective Glass liner Craftsman Pewter front with Black Backing plate TRADITIONAL LOGS

# **CONVECTIVE HEAT**

Secondary Heat Exchanger naturally improves convective heat—without a fan.

# V-CLASS BURNER

Our precision stainless steel V-Class burner creates an enhanced flame and ember glow.

# NO POWER. NO PROBLEM.

Valor fireplaces heat without electricity—even in a power failure.

# CERAMIC GLASS

Durable and robust ceramic glass improves radiant performance.

# SUPERIOR ALUMINIZED STEEL

Aerodynamic aluminized steel firebox handles high temperatures, delivering efficient radiant warmth.

Please Note: Printed images may vary from actual product. All product information is accurate at time of printing and is subject to change. For more information, visit valorfireplaces, com

PROUDLY MADE



1 LOGS

We design all our expertly crafted logs as realistic-looking as possible, and engineer them to harness radiant heat from the flames and glowing embers.







BIRCH NEW TRADITIONAL LOGS NEW DRIFTWOOD NEW



To see in person, visit your local Valor dealer; or go to valorfireplaces/g35 for photos and videos of the fuel beds.

This minimalist Pebble Beach Driftwood has an easygoing flame and beachy look.

The modern Murano's clear tumbled glass is illuminated by the fire, casting reflections on the glass base.



PEBBLE BEACH DRIFTWOOD



**MURANO GLASS** 



# 2 LINERS

Choose a firebox liner to complement the logs and front style you select as well as the surround of your current fireplace.

Please note the tint of the ceramic glass window can warm the liner colors, especially when the fire is on. If possible, visit your local Valor dealer to see a sample in person.













**EDGEMONT FRONTS**: Edgemont fronts are about **2" wide, and slightly offset** from the required backing plate.



CRAFTSMAN PEWTER NEW



CRAFTSMAN BRONZE



CRAFTSMAN BRASS



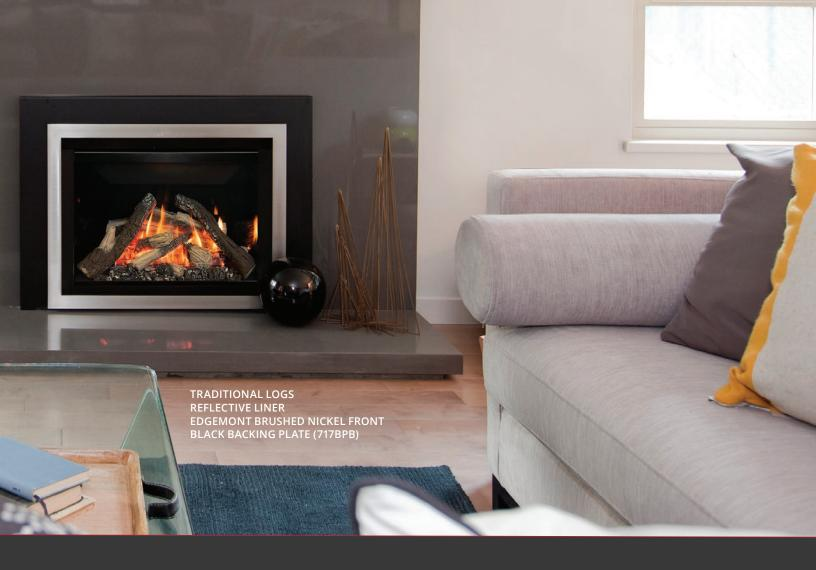
**VINTAGE IRON** 



BRONZE



**BRUSHED NICKEL** 



**FLOATING FRONTS**: The 4" wide floating fronts sit proud of either the wall or the two optional backing plates by 1.5".



4-SIDED BLACK



**3-SIDED BRUSHED NICKEL** 



**4-SIDED VINTAGE IRON** 




3-SIDED BLACK



3-SIDED BRONZE



3-SIDED VINTAGE IRON





You can see the craftsmanship in our fronts. Made of steel and then powder-coated, or plated with an artisan touch—both offer durable, long-lasting finishes. If possible, visit your local Valor dealer to see a finish in person.

BRUSHED BRASS: Edgemont Craftsman



BRONZE: Edgemont Craftsman

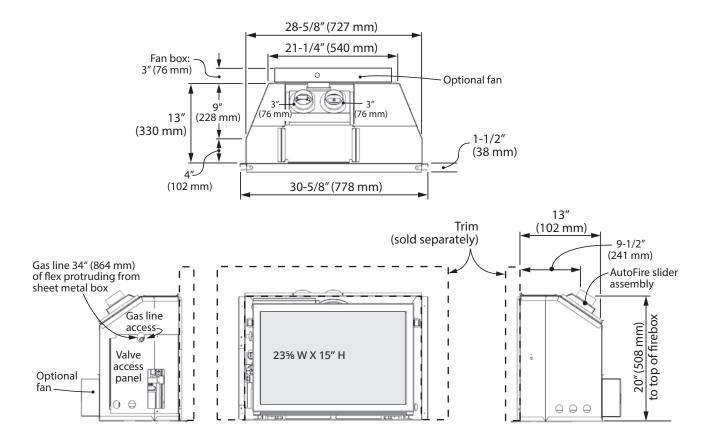


PEWTER: Edgemont Craftsman





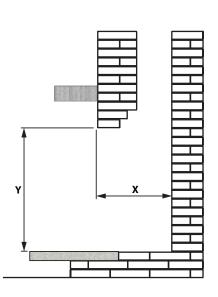
# **DIMENSIONS**



# MINIMUM CAVITY DIMENSIONS

MINIMUM DIMENSION	WITH 717BPBF (FLAT PLATE)	WITH ALL OTHER BACKING PLATES
Min. depth (X)	14½"	13½"
Min. depth (X) with fan	17½"	16½"
Min. height (Y)	22%"	20½"
Min. width (not shown)	30%"	28%"

Note: Raise the appliance by 2%" when using the 719BPB 4-Sided Backing Plate as the plate extends below the bottom of appliance.



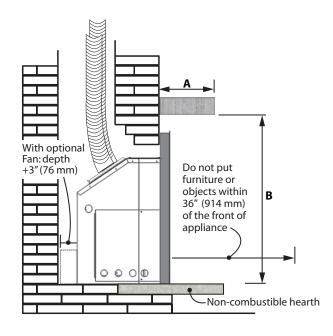








# **MANTEL CLEARANCES**



Mantel Projection A	0 - 6"	8"	10"	12"
Mantel Height B*	33"	35"	37"	39"

<sup>\*</sup>Measured from underside of mantel to finished hearth or surface that unit sits on.

ALWAYS REFER TO THE MANUAL FOR COMPLETE INSTALLATION INSTRUCTIONS.

# **VENTING** Terminal Cap Flashing 2 x 3" flex liners Vertical vent run: Max. 40 feet Min. 10 feet Existing Solid fuel fireplace and chimney

# **△ WARNING**

This product can expose you to chemicals including Benzene, which is known to the State of California to cause cancer and birth defects or other reproductive harm.

For more information go to www.P65Warnings.ca.gov


Note: Natural gas, in its original state, contains Benzene.


# **BACKING PLATES**


# **EDGEMONT BACKING PLATES**

All Edgemont, Hammered and Craftsman fronts require Edgemont backing plates, available in 3 and 4-sided styles and different thicknesses.

The fronts are slightly offset from the backing plate. See below.



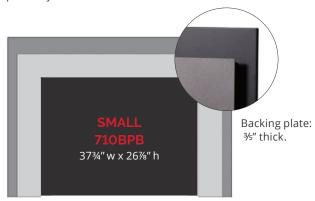


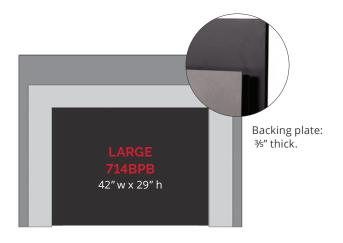


# OTHER BACKING PLATES

The flat backing plates below pair with the 3" Floating fronts. Available in a small and large size, these backing plates may also be used with Edgemont backing plates to cover a larger opening.

The Floating fronts sit proud of the backing plates by 1.5".





# **OPTIONS**

# FUEL BED

# **DIRECT VENT FIREPLACES**

Murano Glass	700XDGM	Natural Gas or Propane 70	
Pebble Beach Driftwood	700XDWK	Ceramic Burner:	700XN
Driftwood <b>NEW</b>	700DWK	rtatarar das et rrepaire	, , , , , , , , , , , , , , , , , , , ,
Traditional logs <b>NEW</b>	700LSK	Stainless Steel Burner: Natural Gas or Propane	700MN 700MP
Birch <b>NEW</b>	700BLK		

# 2 LINER

Ledgestone <b>NEW</b>	705LSLV3
Fluted Black	707FBL
Reflective Glass	706RGL
Valor Red Brick	708VRL

# 3 CHOOSE A FRONT:

# 4 CHOOSE A BACKING PLATE:

### **EDGEMONT**

Brushed Nickel	721EDN
Vintage Iron	721EDV
Bronze	721EDZ
Craftsman Champagne Brass <b>NEW</b>	716ECCB
Craftsman Pewter <b>NEW</b>	716ECPW
Craftsman Bronze <b>NEW</b>	716ECBR

### **FLOATING**

Black	<b>3-SIDED</b> 33¾" w x 23%" h*	709FTB
Brushed Nickel		709FTP
Vintage Iron		709FTV
Bronze		709FTZ
Black	4-SIDED	713FFB
Vintage Iron	33¾" w x 27% h*	713FFV

# REQUIRED EDGEMONT BACKING PLATE

3-SIDED **BACKING PLATE** 717BPB

**NEW** 3-SIDED FLAT **BACKING PLATE** 717BPBF

4-SIDED **BACKING PLATE** 719BPB

### **OPTIONAL FLOATING BACKING PLATE**

3-SIDED, SMALL 710BPB

3-SIDED, LARGE 714BPB

You can also use these backing plates with backing plate 717BPB to cover larger fireplace openings.

# **OPTIONAL RISER**

Black, small	40"w x 2½"h	725RTB
Black, large	46¼"w x 2½"h	793RTB
Vintage Iron, large	46¼"w x 2½"h	793RTV

# **REMOTE CONTROL**

Remote, standard	GV60
Wall switch, optional	1265WSK

# **FUEL BTU/HR**

FUEL	MAX. INPUT	MIN. INPUT	MAX. OUT W/O FAN*	ENERGUIDE*
700MN	26,000	13,000	20,933	70.00%
700MP	26,000	11,000	20,933	70.00%
700XN/XP	24,000	13,000	17,825	70.40%

# **ABOUT OUR EFFICIENCY RATINGS**

While the North American fireplace industry is largely self-regulated, at Valor we use recognized Canadian and US government testing methods to determine our energy efficiencies, and ensure our products perform in your home as rated. To find out more, visit valorfireplaces.com/efficiency

<sup>\*</sup> Coverage dimensions. Overall front dimensions are slightly large than coverage area, due to a return. Use coverage dimensions when installing.

<sup>\*</sup> EnerGuide Ratings and Outputs have been determined without a fan/blower, using the CSA P4.1-15 test method. Certified to ANSI Z21.88/ CSA 2.33 Vented Gas Fireplace Heater American National Standard. CGA — 2.17-91 Gas Fired Appliances for use at High Altitudes.

